



Supplying high performance flight instrumentation, RF/microwave assemblies, power amplifiers, IFF and data acquisition systems for severe environments.

Overview

The Ultra HFTR60-4 is the next generation programmable, digital Flight Termination Receiver (FTR) that uses advanced Digital Signal Processing (DSP) techniques to process standard IRIG tones. The HFTR60-4 is designed for RCC319-14 Tone Based Command Logic compliance while providing tone monitor telemetry status on equivalent RS232 output connection of the Enhanced Flight Termination Receiver (EFTR). This provides a seamless path to future transition to EFTR, if required without impacting current tone-based operations.

The HFTR60-4 is a compact unit, capable of handling the harshest environments and is designed to meet military operational environments and EMI. The design of the HFTR60-4 employs the latest technologies and manufacturing processes to provide a high performance, highly reliable, stable, and long-life product.



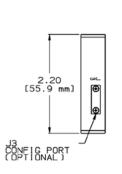
Features

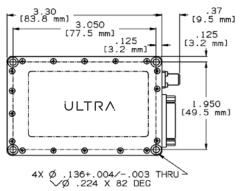
- RCC 319-14 Functionally Compliant
- Programmable frequency 420-450 MHz
- Programmable 3 or 4 tone channels
- Capable of storing up to 32 factory or field programmed configurations
- RS232 Tone Monitor and Signal Strength Telemetry
- · All solid-state design
- · High sensitivity receiver
- Small, less than 3.7 cubic inches
- · Lightweight, less than 5 ounces
- · No RF/IF tuning elements
- Reverse polarity power protection
- · Telemetry output protection
- Designed for extreme environments
- Operating temperature to -54° and +85°

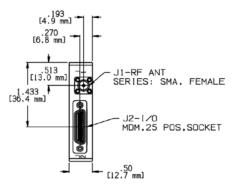
Options

- · 406 to 420 MHz band
- No failsafe, Standard failsafe, Commanded failsafe
- Common returns: Signal strength and DC returns
- All returns connected to chassis
- RS232 Upper IRIG Tones to 45
- Supports constant current terminate output

Due to U.S. Export Control Reform this product has transitioned from ITAR to Department of Commerce Export Administration Regulations (EAR) making it ITAR-free.







- Function DC Input Voltage A
 - Configuration TX
- DC Return A
- DC Return B
- Failsafe Enable (FSE)
- Failsafe Input TERMINATE Command
- Tone Monitor Telemetry (RS232) OPTIONAL Command
- Low Voltage Sense (Input)
- POST
- 14 DC Input Voltage B
- Failsafe Telemetry
- Tone D Telemetry
- Tone A Telemer DC Return C
- Failsafe Output
- 19. 20. TERMINATE Command
- MONITOR Command
- ARM Command
- Signal Strength Telemetry
- Signal Strength TM Return



Electrical

- Frequency Range: 420 to 450 MHz (factory preset to customer specified frequency)
- Impedance: 50 ohms nominal
- VSWR: Less than 2:1
- Reverse Polarity Protection: Built-in
- DC Input Voltage: +22 to +36 Vdc, ±45Vdc over voltage protected
- Unit Power: 4.5 W max.
- Low Voltage Sense: isolated input
- Telemetry Outputs: Signal Strength, Tone A, Tone D, Power-On Self Test (POST), Failsafe, ±45 Vdc over voltage protected
- Command Outputs: 4 solid-state outputs
- Command Outputs, Voltage Drop Under Load: Terminate, ARM, MONITOR, OPTIONAL: 2 Vdc maximum at 1 AMP 3.5Vdc maximum at 2 AMPs TERMINATE: 4Vdc maximum at 7.5 AMPS, 100 msec
- Output Leakage Current: 50 microAMPS maximum
- Isolated Returns: Signal strength output isolated from DC return and chassis ground
- RFI/EMI: Meets MIL-STD-461F, tests; CE102, CE106, CS101, CS103, CS104, CS105, CS114, CS115, CS116, RE102 and RS103
- Provides RS-232 Telemetry Output including Tone monitors, SSTO, Failsafe Status



Physical

- Size: 3.3 X 2.2 X .5 inches (8.4 X 5.6 X 1.3 cm), less connectors
- Weight: 5 ounces maximum
- Antenna Connector (J1): RF input SMA - Female
- Power and Signal Connector (J2): 25-pin micro-D socket M83513/04-D05N

Environmental*

- Random Vibration (ATP): 0.04 g2/Hz (6.1 grms)
- Random Vibration (Qual): 29.7 grms
- Temperature, Operating (ATP): -40°C TO +71°C standard
- Temperature, Operating (Qual): -54°C TO +85°C
- Temperature, Storage (Qual): -62°C TO +95°C
- Shock (Qual): 1300g SRS
- Altitude (Qual): 15,000 ft
- Humidity (Qual): 95%
- · Acceleration (Qual): Up to 125s g'S

*As of publishing date



Receiver

- Design: Double conversion superheterodyne
- Sensitivity: -107 to -116 dBm
- Frequency Band: 406 to 450 MH₇
- Frequency Tuning: programmable, 100 kHz steps
- Tuning Accuracy: 0.005%
- Dynamic Range: -107 dBm to +13 dBm
- Operating Bandwidth: ±45 kHz minimum
- IF Bandwidth: 3dB @ ±90 kHz minimum
- Selectivity: 60 dB @ ±180 kHz maximum
- Image Rejection: Greater than 60 dB
- · Capture Ratio: Greater than 0.8
- AM Rejection: 100% at 100µV input
- Frequency Deviation: ±30 kHz per tone, nominal
- Signal Strength Monitor Output: No RF 0.5Vdc ± 0.25Vdc monotonically increases to 4.5Vdcmin-imum at -60 to -50dBm input. Maximum voltage 4.75Vdc ± 0.25Vdc
- Power on self test (POST): on Serial Output and 2X, 10ms pulses on SSTO within 1sec warmup



Decoder

- Command Response Time: 4 to 25 msec
- Number of Tone Decoders: 3 or 4, programmable IRIG tones 1-13
- Simultaneous Usable Tones: 3
- Tone Monitor Outputs (into 10k Ohm): Activated 4.5Vdc ±0.5Vdc, Unactivated 0.0Vdc ±0.5 Vdc
- Tone Decoder Bandwidth: ±1%minimum at 2dB, ±4% max at 14 dB
- · Adjacent Tone Rejection: Rejects simultaneous adjacent tones greater than +/- 50 kHz deviation
- Decoder Threshold Deviation: ±10 to ±18 kHz
- Power Dropout Recovery: 50 msec power dropout,
- Command, FS Enable restore
- Failsafe: Loss of Tone A (programmable, 1 to 120 sec, at 0.1s resolution)
- Low Voltage Failsafe Sense: programmable, >22 Vdc in 0.5 V steps +/-0.5Vdc
- Failsafe Event: Arm/Terminate latch "On", power down to reset
- Failsafe: RCC319-14, Dual receiver cross strap operation compliant

PRODUCT NUMBERS

P/N 570016-xxx (see options)

Ultra reserves the right to vary these specifications without notice.